

TRACKED EXCAVATOR | JZ|4| LC/HD

Gross engine power: 55 kW (74 hp) Bucket capacity: 0.35 – 0.89m³ Operating weight: 15105 – 17959kg



STRENGTH IN DEPTH.

BUILT TO WITHSTAND THE RIGOURS OF LIFE ON ANY CONSTRUCTION SITE, THE NEW JCB JZI4I EXCAVATOR IS STRONGER THAN EVER. PUT SIMPLY, IT'S MADE FROM THE FINEST MATERIALS AND COMPONENTS, USING THE VERY LATEST MANUFACTURING ADVANCES.








- 1 A JCB JZ141's reinforced boom and dipper is made of high strength steel, with internal baffle plates for long life durability.
- Our advanced manufacturing and assembly processes produce high precision premium quality assembled components.


The sum of its parts.

Our engine is tried and proven; we've built 450,000 DIESELMAX engines since 2004. To ensure similar longevity; the JZ141's EcoMAX T4F/Stage IIIB engine has been tested for 110,000 hours in 70 different machines across the toughest applications and environments around the world.




The JCB JZ141 boasts the best components in the industry, including a JCB EcoMAX engine, Berco running gear, Kawasaki pumps and Kayaba

main control valves.



Built to last.

- 4 The high-strength undercarriage of a JCB JZ141 uses a fully welded X-frame construction for long-term durability even in the most demanding applications.
- A closed box section revolving frame increases strength and reduces stress. It's also highly resistant to impact damage.
- The JZ141's high-strength rigid upper frame provides maximum durability and support, while its stiff durable door design offers you added strength and rigidity.
- ✓ The JZ141 has a redesigned dozer blade design with a deeper section increasing stiffness and durability.









PERFORMANCE AND PRODUCTIVITY.

WE'VE DESIGNED THE NEW JCB JZI4I TO OFFER YOU UNPARALLELED LEVELS OF PERFORMANCE AND PRODUCTIVITY. THE LATEST ECOMAX ENGINE OFFERS YOU BOTH POWER AND EFFICIENCY, WHILE STATE-OF-THE-ART HYDRAULICS PROVIDE **COLOSSAL FORCE AND PRECISION** CONTROL AT THE DIG END.



There's a full list of auxiliary pipework options including hammer, auxiliary, and low flow. For ultra versatility, these auxiliary options are available with proportional controls.

Loads more productive.

- 1 JCB's all-new easy-to-use quickhitch system makes attachment changing quicker and easier for you, and is purpose-designed for the JS range.
- 2 An optional dozer blade increases versatility when you're grading. Choose the optional rubber street pads and you can use your JCB JZ141 on sensitive ground like tarmac without causing damage.

EcoMAX efficiency.

Our proven EcoMAX T4F/Stage IIIB engines are highly fuel efficient, saving you money. This is partly due to the fact that EcoMAX produces high torque at just 1500 - 1600 rpm, making for improved fuel-efficient matching of the hydraulics.

To reduce noise pollution from unnecessary air flow, the JZ141's engine-driven cooling fan has a proportional control system, maintaining optimum fan speed.

Variable power bands allow you to tailor performance, and therefore economy, to specific tasks.





Always in total control.

A Simultaneous tracking and excavating is smooth and fast with an intuitive multi-function operation. Proportional controls offer you precise command over attachments and in tasks where you need to perform fine adjustments.

JCB's innovative hydraulic regeneration system means oil is recycled across the cylinders for faster cycle times and reduced fuel consumption.







REDUCED SWING, INCREASED SAFETY.

SAFETY IS OF COURSE THE NUMBER ONE PRIORITY ON ANY WORK SITE. THE NEW JCB JZ141 OFFERS YOU GREATER LEVELS OF SAFETY THAN A CONVENTIONAL TAILSWING EXCAVATOR DESIGN BECAUSE IT'S EASIER TO MANOEUVRE, ESPECIALLY IN RESTRICTED SPACES.



Safety without compromise.

- 1 A reduced tailswing configuration is perfect for working in urban environments or where space is at a premium. In short, JCB JZ141's reduced tailswing improves safety and increases operator confidence.
- This excavator is tailor-made for applications like urban building sites, motorway work, house building, forestry, utilities, railways and commercial buildings.









The safe choice.

- Optional LED lighting improves visibility in low light conditions, boosting both safety and productivity.
- 4 The JCB JZ141 is fitted with a rear-view camera as standard to further increase on site safety.

Choose the optional seatbelt warning beacon available to meet your job site commitments.






COMFORTABLY SUPERIOR.

IN ORDER TO ENJOY ULTIMATE PRODUCTIVITY, YOU NEED YOUR OPERATORS TO STAY FRESH AND ALERT FOR LONG SHIFTS. THE CAB AND CONTROLS ON THE NEW JCB JZI4I ARE DESIGNED TO ACHIEVE JUST THAT, OFFERING AN INCREDIBLY INTUITIVE, ERGONOMIC AND COMFORTABLE WORKING ENVIRONMENT.

Total control.

- 1 A 70/30 front screen split gives JCB JZ141s excellent front visibility. A clear view of the front right track provides easy, safe trench digging and manoeuvring.
- The 7" colour multi-function display is easy to read in all light conditions, provides instant operational information, and has a customisable home screen.
- ICB's new basic tool select system (fitted as standard) allows the operator to set up the single direction auxiliary and hammer circuit to match the flow requirements. The selected flow is achieved by automatically adjusting the engine revs when the hydraulic service is operated.
- 4 A full sized cab delivers a spacious and comfortable operating environment.







A great place to work.

The JZ141 creates a quieter working environment inside and out. Because we've reduced noise levels to 70dB(A) inside and 98dB(A) outside, you can use the machine at any location, any time. JCB cabs use 6 viscous rubber mounts to minimise noise and vibration. The positive pressure cab keeps out dirt and dust.

JCB's climate control option offers a precisely controlled cab temperature with fresh or recirculated air. Demisting/defrosting functions keep a JZ141's front window clear.

There's a spacious luggage tray behind the operator's seat.


A large floor area with large high grip pedals gives easy and precise tracking.

The JCB JZ141 is now available with the Supreme seat. Featuring air suspension, lumbar support and a fully adjustable headrest. The supreme seat also features ventilation to keep you cool on hot days, and a heater for colder conditions.









LESS SERVICING, MORE SERVICE.

TO PROVIDE YOU WITH THE MAXIMUM POSSIBLE UPTIME, WE'VE MADE THE NEW JCB JZI4I AN EXTREMELY EASY EXCAVATOR TO SERVICE. WHEN MAINTENANCE IS REQUIRED, YOU'LL FIND IT'S QUICK AND COST-EFFECTIVE TO CARRY OUT THANKS TO THE COMPLETELY REDESIGNED UPPER STRUCTURE.

Access all areas.

1 All filters on a JZ141 are easily accessible thanks to the large bay doors that open wide and provide unobstructed access. Engine oil, hydraulic oil and fuel filters are centrally located for fast, straightforward servicing. The air filter is also easy to find, and has a double-element construction to simplify cleaning.

- The cooling pack has increased in size, and the air condition condenser unit can be swung out for great access when cleaning all cooling packs.
- A repositioned valve block is now far easier to access, despite more compact dimensions. All new hose routing from the valve block has been designed with reliability in mind.

	SERVICE INTERVALS
Engine oil and oil filter	Every 500 hours
Hydraulic oil	Every 5000 hours
Hydraulic oil filter	Every I 000 hours









Saving you time and money.

A Because the EcoMAX engine doesn't need exhaust after treatment, it doesn't require costly heat-resistant lube oil, a DPF, or any DEF/AdBlue.

We've eliminated the need for a visibowl style pre-cleaner on the JZ141 with our new optional scavenger filtration system. This uses suction from the cooling fan to remove heavier particles from the induction system.

The innovative recalibration option allows EcoMAX to run on lower grade fuels. This means your JZ141 can be resold across different territories, which improves residuals.

JCB's In-Cab Monitor checks engine oil levels, coolant, and system errors on start- up.

New and improved.

To make life even easier for you, we've revised the filter layout on the latest JCB JZ141, and reduced the number of fuel filters to two. Service access is now better than ever and a fuel shutoff tap as standard ensures downtime is reduced still further.

An all-new step layout has improved access to the upper structure.

The main valve block is located under the steps so you can inspect it very easily.

The JCB EcoMAX engine can also be reached through the counterweight, via a detachable panel, providing greater engine access.








LIVELINK, WORK SMARTER.

LIVELINK IS AN INNOVATIVE SOFTWARE **SYSTEM THAT LETS YOU MANAGE JCB MACHINES REMOTELY – ONLINE, BY EMAIL OR BY MOBILE PHONE. ACCESS EVERYTHING FROM MACHINE ALERTS** TO FUEL REPORTS AND HISTORY INFORMATION, WITH ALL DATA STORED AT A SECURE CENTRE.


Productivity and cost benefits

By providing information like idle time monitoring and machine fuel consumption, JCB LiveLink helps reduce your fuel usage, saving money and improving productivity. Machine location information can help improve efficiency and perhaps even reduce insurance costs.

JCB







Maintenance benefits

Manage machine maintenance easily – accurate hours monitoring and service alerts improve maintenance planning, while real-time location data helps you manage your fleet. Critical machine alerts and maintenance history records are also available.



Security benefits

LiveLink's real-time geofencing alerts tell you when machines move out of predetermined zones, and real-time curfew alerts inform you of unauthorised usage. Further benefits include real-time location information, advanced ECU matching (pairs LiveLink with the immobiliser or ECU). Remote pin code management is also available.





VALUE ADDED.

JCB'S WORLDWIDE CUSTOMER SUPPORT IS FIRST CLASS. WHATEVER YOU NEED AND WHEREVER YOU ARE, WE'LL BE **AVAILABLE QUICKLY AND EFFICIENTLY TO HELP MAKE SURE** YOUR MACHINERY IS PERFORMING TO ITS FULL POTENTIAL.



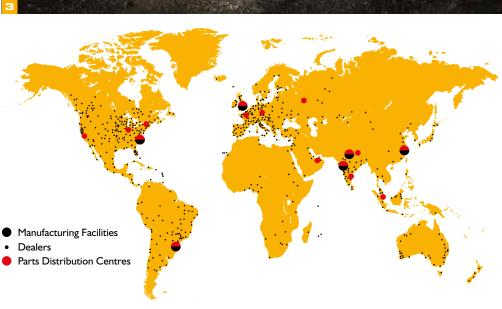
- 1 Our Technical Support Service provides instant access to factory expertise, day or night, while our Finance and Insurance teams are always on hand to provide fast, flexible, competitive quotes.
- 2 The global network of JCB Parts Centres is another model of efficiency; with 16 regional bases, we can deliver around 95% of all parts anywhere in the world within 24 hours. Our genuine JCB parts are designed to work in perfect harmony with your machine for optimum performance and productivity.



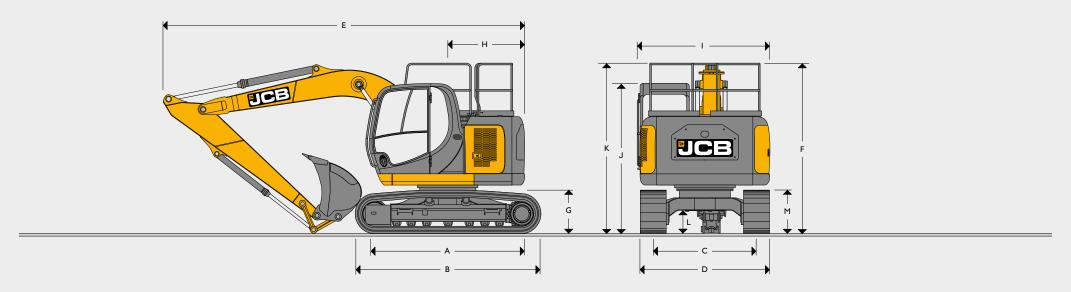
3 JCB Assetcare offers comprehensive extended warranties and service agreements, as well as service-only or repair and maintenance contracts. Irrespective of what you opt for, our maintenance teams around the world charge competitive labour rates, and offer non-obligation quotations as well as fast, efficient insurance repair work.



Note: JCB LIVELINK and JCB ASSETCARE may not be available in your region, so please check with your local dealer.



STATIC DIMENSIONS



STATIC DIMENSIONS									
Dimensions in mm				Mono	boom				
		LC				HD			
A Track length on ground		286	55		3075				
B Undercarriage overall length		359	90			38	12		
C Track gauge		199	90			220	00		
D Width over tracks (500mm trackshoes)		249	90			-			
D Width over tracks (600mm trackshoes)		259	90			280	00		
D Width over tracks (700mm trackshoes)		269	90			290	00		
D Width over tracks (800mm trackshoes)		-			3000				
D Width over tracks (850mm trackshoes)		2840							
D Width over tracks (900mm trackshoes)		- 3100							
Boom options				Monobo	om 4.7m				
Dipper lengths	2.1m	2.5m	2.7m	3.0m	2.1m	2.5m	2.7m	3.0m	
E Transport length	7306	7331	7275	7284	7306	7331	7275	7284	
F Transport height	3227	3227	3300	3318	3337	3337	3410	3428	
F Transport height with handrail folded (optional)	2887	2917	3300	3318	2988	3028	3410	3428	
G Counterweight clearance		91	6			102	26		
H Tailswing radius		148	35			148	85		
I Width of superstructure		2500 2500							
J Height over cab		2842				29!	52		
K Height over grab rail		322	27			333	37		
L Ground clearance		43	4			44	0		
M Track height		82	0			83	2		

ENGINE	
Model	JCB EcoMAX 444 TCA 55 EU Stage IIIB, EPA Tier 4 Final compliant.
Туре	Water cooled, 4-stroke, 4-cylinder in-line, common rail direct injection, turbocharged variable geometry intercooled diesel.
Rated power (ISO 14396)	55kW (74hp) @ 2200rpm.
Piston displacement	4.4 litres.
Air filtration	Dry element with secondary safety element and in-cab warning indicator.
Starting system	24 volt.
Batteries	2 x 12 volt.
Alternator	24 volt 55 ampere.

SLEW SYSTEM	
Slew motor	Axial piston type.
Slew brake	Hydraulic braking plus automatic spring applied disc type parking brake.
Slew torque	36.1 kNm.
Slew speed	13.1 rpm.
Slew gear	Large diameter, internally toothed fully sealed grease bath lubricated.

TRACK DRIVE								
Туре	Fully hydrostatic, two speed with autoshift.	ully hydrostatic, two speed with autoshift.						
Travel motors	Variable swash axial piston type, fully guarded with	/ariable swash axial piston type, fully guarded within undercarriage frame.						
Final drive	Planertary reduction, bolt-on sprockets.	Planertary reduction, bolt-on sprockets.						
Service brake	Hydraulic counter balance valve.							
Park brake	Disc type, spring applied, automatic hydraulic release.							
Gradability	70% (35 deg) continuous.							
Travel speed	LC	HD						
	High - 5.12 km/h High - 4.28 km/h							
	Low - 3.00 km/h Low - 2.47 km/h							
Tractive effort	120.5 kNm	145.9 kNm						

SERVICE CAPACITIES	
	Litres
Fuel tank	203
Engine coolant	23.6
Engine oil	14
Swing reduction gear	2.2
Track reduction gear (each side)	3.5
Hydraulic system	160
Hydraulic tank	67

UNDERCARRIAGE										
Carriage options	LC - Long Carriage, HD - Heavy Duty Carriage.									
Construction	Fully welded 'X'	Fully welded 'X' Frame type and sloping sidemembers with dirt relief holes under top rollers.								
Recovery point	Front and rear.	Front and rear.								
Track shoes	500mm	500mm 600mm 700mm 800mm 850mm 900mm								
LC	• x	•		•						
HD	• • •									
Upper & lower rollers	Heat treated, sealed and lubricated.									
Track adjustment	Grease cylinder	type.								
Track idler	Sealed and lubri	cated, with sprin	g cushioned reco	oil.						
Track type	Sealed and lubri	cated.								
Rollers and shoes (each side)		LC			HD					
No. of track guides (optional)		2			2					
No. of lower rollers	7									
No. of upper rollers	2									
No. of track shoes		44			43					

ullet = Triple grouser, ${f X}$ = Geogrip.

HIVE	DAL		CVC	TEM
HYD	KAU	ш	. 313	I E M

Open centred, negative control hydraulic system with twin variable flow piston pumps providing flow-on-demand.

Main pumps	2 variable displacement axial piston type.
Maximum flow	2 x 130 l/min.
Servo pump	Gear type.
Maximum flow	20.5 l/min.

Control valve

A combined four and five spool control vi	alve with auxilary service spool as standard.
Relief valve settings	
Boom/Arm/Bucket	314 bar.
With power boost	343 bar.
Slew circuit	279 bar.
Travel circuit	343 bar.
Pilot control	40 bar.
Filtration	
In tank	150 micron, suction strainer.
Main return line	10 micron, glass fibre element.
Pilot line	10 micron, paper element.
Hydraulic hammer return	10 micron, reinforced microform element.

BUCKET AND ARM COMBINATION - MON	ювоом															
Bucket options		GP Bucket HD Bucket					Grade Bucket									
Bucket width	mm	600	700	800	1000	1200	1300	600	700	800	1000	1200	1300	1524	1836	1836
Bucket capacity	m³	0.35	0.42	0.50	0.66	0.81	0.89	0.35	0.42	0.50	0.66	0.81	0.89	0.65	0.79	0.79
Bucket weight	kg	320	344	379	438	484	520	336	364	402	455	520	546	453	523	582
LC																
2.10m Quickhitch (No Quickhitch)																
2.50m Quickhitch (No Quickhitch)																
2.70m Quickhitch (No Quickhitch)							● (■)						● (■)			
3.00m Quickhitch (No Quickhitch)						● (■)	● (■)					● (■)	• (•)		● (■)	● (■)
LC + Dozer																
2.10m Quickhitch (No Quickhitch)																
2.50m Quickhitch (No Quickhitch)																
2.70m Quickhitch (No Quickhitch)																
3.00m Quickhitch (No Quickhitch)							● (■)						● (■)			
HD																
2.10m Quickhitch (No Quickhitch)																
2.50m Quickhitch (No Quickhitch)																
2.70m Quickhitch (No Quickhitch)																
3.00m Quickhitch (No Quickhitch)																

 \bullet = Material weight up to 1200kg/m³.

■ = Material weight up to 1600kg/m³.

 \Box = Material weight up to 2000kg/m³.

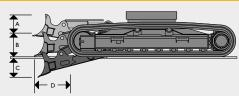
These recommendations are given as a guide based on typical operating conditions.

Please contact your distributor for the correct selection of buckets and attachments to suit the application.

WEIGHTS AND GROUND BEARING PRESSURES Figures include 438kg bucket, operator, full fuel tank and 2.5m dipper. 500mm shoes 600mm shoes 700mm shoes 800mm shoes 850mm shoes 900mm shoes LC Monoboom

LC 1 lolloboolii							
Machine weight	kg	15145	15360	15576	-	15899	-
Ground bearing pressure	kg/cm²	0.48	0.41	0.36	-	0.30	-
HD Monoboom							
Machine weight	kg	-	16708	16944	17182	-	17418
Ground bearing pressure	kg/cm²	-	0.42	0.36	0.32	-	0.29
LC Mono Dozer							
Machine weight	kg	15916	16139	16364	-	-	-
Ground bearing pressure	kg/cm²	0.51	0.43	0.37	-	-	-

OPTIONAL BLADE



Α	Blade height	mm	447
В	Blade lift above ground	mm	494
С	Blade cut below ground	mm	508
D	Blade forward of track	mm	412
	Dozer width – 500mm tracks	mm	2510
	Dozer width – 600mm tracks	mm	2610
	Dozer width – 700mm tracks	mm	2710
Add	litional machine weight with blade		
	500mm tracks	kg	636
	600mm tracks	kg	644
	700mm tracks	kg	653
_			

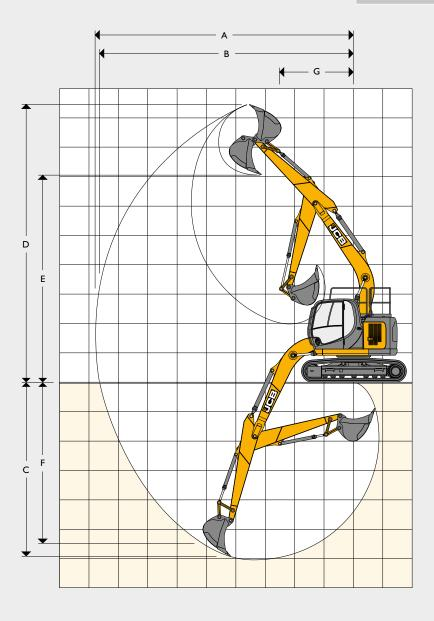
Dozer not available with 800, 850 and 900mm track plates.

W0	RKING RANGE - LC MONOBOOM 4.7M					
	Dipper length:		2.Im	2.5m	2.7m	3.0m
Α	Maximum digging reach	mm	7961	8331	8465	8787
В	Maximum digging reach (on ground)	mm	7810	8187	8324	8651
С	Maximum digging depth	mm	5154	5557	5762	6055
D	Maximum digging height	mm	8886	9160	9275	9469
Ε	Maximum dumping height	mm	6418	6692	6807	7015
F	Maximum vertical wall cut depth	mm	4590	4986	5073	5488
G	Minimum swing radius	mm	2117	2175	2468	2535
	Bucket rotation	deg	182	182	182	182
	Maximum dipper tearout	kNm	74.7	66.3	64.8	60. I
	Maximum bucket tearout	kNm	92	92	92	92

WO	RKING RANGE - HD MONOBOOM 4.7M					
	Dipper length:		2.1m	2.5m	2.7m	3.0m
Α	Maximum digging reach	mm	7961	8331	8465	8787
В	Maximum digging reach (on ground)	mm	7810	8187	8324	8651
С	Maximum digging depth	mm	5044	5447	5652	5945
D	Maximum digging height	mm	8996	9270	9385	9579
Ε	Maximum dumping height	mm	6528	6802	6917	7125
F	Maximum vertical wall cut depth	mm	4480	4876	4963	5378
G	Minimum swing radius	mm	2117	2175	2468	2535
	Bucket rotation	deg	182	182	182	182
	Maximum dipper tearout	kNm	74.7	66.3	64.8	60.1
	Maximum bucket tearout	kNm	92	92	92	92

JZ141 LC/HD TRACKED EXCAVATOR SPEC

			-17			217
K	67 E	크메	31 L	₹.	ΔTI	m l F.



	JZI4I	JZI4I HD
ENGINE		
JCB EcoMAX 55kW EGR, water-cooled diesel engine with Fixed Turbo Charger and air-to-air intercooler	•	
Start pre-heat	•	•
One touch idle		
Auto-idle function	•	•
Fan guard	•	
Heavy duty batteries		•
Fuel filter with water seperator		•
Fuel shutoff tap	•	•
Electronic engine control		•
Fuel Cooler		•
Refuelling pump	+	+
Scavenge air filter	+	+
HYDRAULIC SYSTEM		
Boom and arm flow regeneration	•	•
One-touch power boost function	•	•
Cushion control		•
Cylinder cushioning & contamination seals	•	•
Oil cooler	•	•
Control of auxiliary hydraulic flow and pressure from display panel with 10 tool setting storage	+	+
High and low flow aux options	+	+
Proportional auxiliary controls	+	+
Breaker piping	+	+
Bio oil	+	+
Panolin oil	+	+
Quick hitch pipework	+	+
Hydraulic hitch	+	+
ISO/SAE changeover	+	+
Quick release couplings	+	+
Hose burst check valves	+	+
Shut off taps	+	+
Dipper limiter	+	+
DIG END		
No lift tipping link	•	•
Dippers: 2.10m, 2.50m or 3.0m	+	+
Lifting hook tipping link	+	+
Lifting shackle tipping link	+	+
Bucket ram guards	+	+
Triple Articulating Boom (TAB)	+	+
Bucket/grab changeover	+	+

CAB & INTERIOR Sound-insulated and 6 shock mounted cab Mechanical suspension seat Opening front window and removable lower front window Sliding left window Upper windscreen wiper 3 button joysticks Travel pedals and T hand levers Immobiliser Loudspeakers and connections for radio Standard cab filtration Electric horn Interior cab light 12V power socket 7" colour monitor Roof blind Retractable 2" seat belt Air conditioning with climate control 3" seat belt Half length front blind Heated, adjustable air suspension seat with adjustable headrest and armrest Lower windscreen wiper Radio Carbon air filter Deluxe seat + + Rain visor HYDRAULIC SYSTEM Greased and sealed track links 500, 600, 700, 850 mm triple grouser shoe N/A + N/A Soomm Geogrip rubber pads Dozer blade N/A + N/A 500, 700, 800, 900 mm triple grouser shoe N/A + N/A 500, 700, 800, 900 mm triple grouser shoe N/A + N/A 500, 700, 800, 900 mm triple grouser shoe N/A + N/A 500, 700, 800, 900 mm triple grouser shoe N/A + N/A 500, 700, 800, 900 mm triple grouser shoe N/A			
Sound-insulated and 6 shock mounted cab Mechanical suspension seat Opening front window and removable lower front window Sliding left window Upper windscreen wiper 3 button joysticks Travel pedals and T hand levers Immobiliser Loudspeakers and connections for radio Standard cab filtration Electric hom Interior cab light 12V power socket 7" colour monitor Reof blind Retractable 2" seat belt Air conditioning with climate control 3" seat belt Full length front blind Half length front blind Heated, adjustable air suspension seat with adjustable headrest and armrest Lower windscreen wiper Radio Carbon air filter Hydraulic system Greased and sealed track links 500, 600, 700, 850 mm triple grouser shoe Hy/A 500mm Geogrip rubber pads Dozer blade + N/A Dozer blade + N/A Dozer blade + N/A Dozer blade		JZI4I	JZI4I HD
Mechanical suspension seat Opening front window and removable lower front window Sliding left window Upper windscreen wiper 3 button joysticks Travel pedals and T hand levers Immobiliser Loudspeakers and connections for radio Standard cab filtration Electric horn Interior cab light 12V power socket 7" colour monitor Roof blind Retractable 2" seat belt Air conditioning with climate control 3" seat belt Full length front blind Half length front blind Heated, adjustable air suspension seat with adjustable headrest and armrest Lower windscreen wiper Radio Carbon air filter Deluxe seat H + H HYDRAULIC SYSTEM Greased and sealed track links 500, 600, 700, 850 mm triple grouser shoe H N/A 500mm pre-drilled track plates H N/A Dozer blade + N/A Dozer blade + N/A Dozer blade	CAB & INTERIOR		
Opening front window and removable lower front window Sliding left window Upper windscreen wiper 3 button joysticks Travel pedals and T hand levers Immobiliser Loudspeakers and connections for radio Standard cab filtration Electric horn Interior cab light 12V power socket 7" colour monitor Roof blind Retractable 2" seat belt Air conditioning with climate control 3" seat belt Full length front blind Half length front blind Heated, adjustable air suspension seat with adjustable headrest and armrest Lower windscreen wiper Radio Carbon air filter Deluxe seat H + H HYDRAULIC SYSTEM Greased and sealed track links 500, 600, 700, 850 mm triple grouser shoe H N/A 500mm pre-drilled track plates H N/A Dozer blade + N/A Dozer blade + N/A Dozer blade	Sound-insulated and 6 shock mounted cab	•	•
Sliding left window Upper windscreen wiper 3 button joysticks Travel pedals and T hand levers Immobiliser Loudspeakers and connections for radio Standard cab filtration Electric horn Interior cab light 12V power socket 7" colour monitor Roof blind Retractable 2" seat belt Air conditioning with climate control 3" seat belt Full length front blind Half length front blind Heated, adjustable air suspension seat with adjustable headrest and armrest Lower windscreen wiper Radio Carbon air filter Deluxe seat Rain visor HYDRAULIC SYSTEM Greased and sealed track links 500, 600, 700, 850 mm triple grouser shoe Hy/A 500mm pre-drilled track plates 500mm Geogrip rubber pads Dozer blade + N/A Dozer blade + N/A Dozer blade	Mechanical suspension seat	•	•
Upper windscreen wiper 3 button joysticks Travel pedals and T hand levers Immobiliser Loudspeakers and connections for radio Standard cab filtration Electric horn Interior cab light 12V power socket 7" colour monitor Roof blind Retractable 2" seat belt Air conditioning with climate control 3" seat belt Full length front blind Half length front blind Heated, adjustable air suspension seat with adjustable headrest and armrest Lower windscreen wiper Radio Carbon air filter Deluxe seat Rain visor HYDRAULIC SYSTEM Greased and sealed track links 500, 600, 700, 850 mm triple grouser shoe 4, N/A 500mm pre-drilled track plates 500mm Geogrip rubber pads Dozer blade + N/A Dozer blade + N/A Dozer blade	Opening front window and removable lower front window	•	•
3 button joysticks Travel pedals and T hand levers Immobiliser Loudspeakers and connections for radio Standard cab filtration Electric horn Interior cab light 12V power socket 7" colour monitor Roof blind Retractable 2" seat belt Air conditioning with climate control 3" seat belt Half length front blind Half length front blind Half length front blind Heated, adjustable air suspension seat with adjustable headrest and armrest Lower windscreen wiper Radio Carbon air filter Deluxe seat H, + Radio + Retractable 3" seat belt Half length front blind Half length front blind Half length front blind Hold Half length front blin	Sliding left window	•	•
Travel pedals and T hand levers Immobiliser Loudspeakers and connections for radio Standard cab filtration Electric horn Interior cab light 12V power socket "colour monitor Roof blind Retractable 2" seat belt Air conditioning with climate control 4 + + Full length front blind Half length front blind Heated, adjustable air suspension seat with adjustable headrest and armrest Lower windscreen wiper Radio Carbon air filter Deluxe seat H + + HYDRAULIC SYSTEM Greased and sealed track links 500, 600, 700, 850 mm triple grouser shoe + N/A 500mm Geogrip rubber pads Dozer blade + N/A Dozer blade + N/A Dozer blade	Upper windscreen wiper	•	•
Immobiliser Loudspeakers and connections for radio Standard cab filtration Electric horn Interior cab light 12V power socket 7" colour monitor Roof blind Retractable 2" seat belt Air conditioning with climate control 3" seat belt + + Full length front blind + + Heated, adjustable air suspension seat with adjustable headrest and armrest Lower windscreen wiper Radio Carbon air filter Deluxe seat + + Rain visor HYDRAULIC SYSTEM Greased and sealed track links 500, 600, 700, 850 mm triple grouser shoe + N/A 500mm pre-drilled track plates + N/A Dozer blade + N/A Dozer blade + N/A Dozer blade	3 button joysticks	•	•
Loudspeakers and connections for radio Standard cab filtration Electric horm Interior cab light 12V power socket 7" colour monitor Roof blind Retractable 2" seat belt Air conditioning with climate control 3" seat belt + + Full length front blind + + Half length front blind + + Heated, adjustable air suspension seat with adjustable headrest and armrest Lower windscreen wiper Radio Carbon air filter Deluxe seat + + Rain visor HYDRAULIC SYSTEM Greased and sealed track links 500, 600, 700, 850 mm triple grouser shoe 600, 700 mm heavy duty triple grouser shoe + N/A 500mm Geogrip rubber pads + N/A Dozer blade + N/A Dozer blade	Travel pedals and T hand levers	•	•
Standard cab filtration Electric horn Interior cab light 12V power socket 7" colour monitor Roof blind Retractable 2" seat belt Air conditioning with climate control 3" seat belt Full length front blind + + Half length front blind + + Heated, adjustable air suspension seat with adjustable headrest and armrest Lower windscreen wiper Radio Carbon air filter Deluxe seat + + Rain visor HYDRAULIC SYSTEM Greased and sealed track links 500, 600, 700, 850 mm triple grouser shoe + N/A 500mm pre-drilled track plates 500mm Geogrip rubber pads + N/A Dozer blade + N/A Dozer blade	Immobiliser	•	•
Electric hom Interior cab light 12V power socket 7" colour monitor Roof blind Retractable 2" seat belt Air conditioning with climate control 4	Loudspeakers and connections for radio	•	•
Interior cab light 12V power socket 7" colour monitor Roof blind Retractable 2" seat belt Air conditioning with climate control 4 + + 4" seat belt Full length front blind + + + Half length front blind + + + Lower windscreen wiper Radio Carbon air filter Deluxe seat + + Rain visor HYDRAULIC SYSTEM Greased and sealed track links 500, 600, 700, 850 mm triple grouser shoe + N/A 500mm pre-drilled track plates 500mm Geogrip rubber pads + N/A Dozer blade • • • • • • • • • • • • • • • • • • •	Standard cab filtration	•	•
12V power socket 7" colour monitor Roof blind Retractable 2" seat belt Air conditioning with climate control 4	Electric horn	•	•
7" colour monitor Roof blind Retractable 2" seat belt Air conditioning with climate control 4	Interior cab light	•	•
Roof blind Retractable 2" seat belt Air conditioning with climate control 4	12V power socket	•	•
Retractable 2" seat belt Air conditioning with climate control 4	7" colour monitor	•	•
Air conditioning with climate control + + + + + + + + + + + + + + + + + + +	Roof blind	•	•
3" seat belt	Retractable 2" seat belt	•	•
Full length front blind + + + + Half length front blind + + + + Half length front blind + + + + Heated, adjustable air suspension seat with adjustable headrest and armrest + + + + Lower windscreen wiper + + + + Carbon air filter + + + + + Half visor + + + + + + + + HYDRAULIC SYSTEM Greased and sealed track links • • • • S00, 600, 700, 850 mm triple grouser shoe + N/A 600, 700 mm heavy duty triple grouser shoe + N/A 500mm pre-drilled track plates + N/A Dozer blade + N/A	Air conditioning with climate control	+	+
Half length front blind + + + + Heated, adjustable air suspension seat with adjustable headrest and armrest + + Lower windscreen wiper + + + Radio + + + Carbon air filter + + + Deluxe seat + + + Rain visor + + + + HYDRAULIC SYSTEM Greased and sealed track links • • • 500, 600, 700, 850 mm triple grouser shoe + N/A 600, 700 mm heavy duty triple grouser shoe + N/A 500mm pre-drilled track plates + N/A 500mm Geogrip rubber pads + N/A Dozer blade + N/A	3" seat belt	+	+
Heated, adjustable air suspension seat with adjustable headrest and armrest Lower windscreen wiper + + + + Radio + + + + Carbon air filter + + + + Deluxe seat + + + + Rain visor + + + + HYDRAULIC SYSTEM Greased and sealed track links • • • 500, 600, 700, 850 mm triple grouser shoe + N/A 600, 700 mm heavy duty triple grouser shoe + N/A 500mm pre-drilled track plates + N/A 500mm Geogrip rubber pads + N/A Dozer blade + N/A	Full length front blind	+	+
with adjustable headrest and armrest + + Lower windscreen wiper + + Radio + + Carbon air filter + + Deluxe seat + + Rain visor + + HYDRAULIC SYSTEM Greased and sealed track links • • 500, 600, 700, 850 mm triple grouser shoe + N/A 600, 700 mm heavy duty triple grouser shoe + N/A 500mm pre-drilled track plates + N/A 500mm Geogrip rubber pads + N/A Dozer blade + N/A	Half length front blind	+	+
Radio + + Carbon air filter + + Deluxe seat + + Rain visor + + HYDRAULIC SYSTEM Greased and sealed track links • • 500, 600, 700, 850 mm triple grouser shoe + N/A 600, 700 mm heavy duty triple grouser shoe + N/A 500mm pre-drilled track plates + N/A 500mm Geogrip rubber pads + N/A Dozer blade + N/A		+	+
Carbon air filter + + Deluxe seat + + Rain visor + + HYDRAULIC SYSTEM - - Greased and sealed track links • • 500, 600, 700, 850 mm triple grouser shoe + N/A 600, 700 mm heavy duty triple grouser shoe + N/A 500mm pre-drilled track plates + N/A 500mm Geogrip rubber pads + N/A Dozer blade + N/A	Lower windscreen wiper	+	+
Deluxe seat + + + Rain visor + + + HYDRAULIC SYSTEM Greased and sealed track links • • • 500, 600, 700, 850 mm triple grouser shoe + N/A 600, 700 mm heavy duty triple grouser shoe + N/A 500mm pre-drilled track plates + N/A 500mm Geogrip rubber pads + N/A Dozer blade + N/A	Radio	+	+
HYDRAULIC SYSTEM + + + +	Carbon air filter	+	+
HYDRAULIC SYSTEM Greased and sealed track links • • • 500, 600, 700, 850 mm triple grouser shoe + N/A 600, 700 mm heavy duty triple grouser shoe + N/A 500mm pre-drilled track plates + N/A 500mm Geogrip rubber pads + N/A Dozer blade + N/A	Deluxe seat	+	+
Greased and sealed track links • • • 500, 600, 700, 850 mm triple grouser shoe + N/A 600, 700 mm heavy duty triple grouser shoe + N/A 500mm pre-drilled track plates + N/A 500mm Geogrip rubber pads + N/A Dozer blade + N/A	Rain visor	+	+
Greased and sealed track links • • • 500, 600, 700, 850 mm triple grouser shoe + N/A 600, 700 mm heavy duty triple grouser shoe + N/A 500mm pre-drilled track plates + N/A 500mm Geogrip rubber pads + N/A Dozer blade + N/A			
500, 600, 700, 850 mm triple grouser shoe + N/A 600, 700 mm heavy duty triple grouser shoe + N/A 500mm pre-drilled track plates + N/A 500mm Geogrip rubber pads + N/A Dozer blade + N/A	HYDRAULIC SYSTEM		
600, 700 mm heavy duty triple grouser shoe + N/A 500mm pre-drilled track plates + N/A 500mm Geogrip rubber pads + N/A Dozer blade + N/A	Greased and sealed track links	•	•
500mm pre-drilled track plates + N/A 500mm Geogrip rubber pads + N/A Dozer blade + N/A	500, 600, 700, 850 mm triple grouser shoe	+	N/A
500mm Geogrip rubber pads + N/A Dozer blade + N/A	600, 700 mm heavy duty triple grouser shoe	+	N/A
Dozer blade + N/A	500mm pre-drilled track plates	+	N/A
	500mm Geogrip rubber pads	+	N/A
600, 700, 800, 900 mm triple grouser shoe N/A +	Dozer blade	+	N/A
	600, 700, 800, 900 mm triple grouser shoe	N/A	+
600, 700, 800, 900 mm heavy duty triple grouser shoe +	600, 700, 800, 900 mm heavy duty triple grouser shoe		+
Twin track guards + +	Twin track guards	+	+

	17141	17141115
	JZI4I	JZI4I HD
SAFETY		
Side guard rails on upper structure and steps	•	•
Rear-view camera	•	•
Battery isolator	•	•
Key	•	•
2 GO	•	•
Lockable fuel cap	•	•
Work lights (I main frame, 2 boom mounted, I counterweight)	•	•
Additional work lights (2 cab mounted)	+	+
LED work light upgrade	+	+
Folding side guard rails on upper structure	+	+
FOPS II guards - top and front	+	+
Mesh screen guards	+	+
Travel alarm	+	+
White noise travel alarm	+	+
Green beacon linked seat belt	+	+
Fire extinguisher	+	+
Vandal guards	+	+
Chevron counterweight	+	+
Roll Over Protective Structure (ROPS)	+	+
Boom and arm cylinder safety valves & overload warning	+	+
Rear counterweight safety handrails	+	+
Rotating beacon	+	+
2 x counterweight beacons	+	+
OTHER		
LiveLink telematics	•	•
Tracked tool kit	+	+
Guards for work lights	+	+

- STANDARD
- + OPTIONAL

N/A NOT AVAILABLE

LIFT CAPACITIES – DIPPER LENGTH: 2.IM, 4.7M MONOBOOM, TRACKSHOES: 500MM, NO BUCKET JZI4I LC MOI														JZI4I LC MONO	
Reach	2	m	3	m	4m		5	5m		m	7:	m	Ca	apacity at Max Re	ach
		4		4		4							==		
Load Point Ht.	kg	kg	kg	kg	kg	kg	kg	kg	kg	kg	kg	kg	kg	kg	mm
6.0m					3980*	3980*	2950*	2950*					2940*	2940*	5001
5.0m					4150*	4150*	4110*	3110					2740*	2450	5750
4.0m	7200*	7200*	5510*	5510*	4760*	4330	4370*	3050	3450	2270			2660*	2110	6251
3.0m			7450*	6410	5660*	4120	4530	2940	3400	2220			2660*	1920	6562
2.0m					6240	3900	4400	2830	3340	2160			2730*	1820	6709
1.0m					6040	3720	4290	2720	3280	2100			2780	1790	6704
0m			6380*	5560	5920	3620	4210	2650	3230	2060			2850	1830	6546
– 1.0m	4820*	4820*	9430*	5550	5880	3580	4170	2620	3210	2050			3060	1950	6224
– 2.0m	8380*	8380*	9660*	5600	5890	3590	4180	2620					3470	2210	5709
- 3.0m	11270*	11270*	8500*	5700	5970	3650							4340	2740	4940

LIFT CAPACITIES -	LIFT CAPACITIES — DIPPER LENGTH: 2.IM, 4.7M MONOBOOM, TRACKSHOES: 500MM, NO BUCKET, DOZER JZI4I LC MONO														
Reach	2	m	31	m	4m		5	m	6	5m	7	m	Ca	pacity at Max Re	ach
		<u></u>		<u>1.</u>		<u>1.</u>		<u>1.</u>		<u> </u>		<u></u>		<u></u>	
Load Point Ht.	kg	kg	kg	kg	kg	kg	kg	kg	kg	kg	kg	kg	kg	kg	mm
6.0m					3980*	3980*	2950*	2950*					2940*	2940*	5001
5.0m					4150*	4150*	4110*	3270					2740*	2580	5750
4.0m	7200*	7200*	5510*	5510*	4760*	4540	4370*	3210	3650	2390			2660*	2230	6251
3.0m			7450*	6730	5660*	4330	4790	3100	3610	2350			2660*	2030	6562
2.0m					6600	4110	4660	2980	3540	2290			2730*	1930	6709
1.0m					6400	3930	4550	2880	3480	2230			2880*	1900	6704
0m			6380*	5880	6280	3830	4470	2810	3430	2190			3030	1940	6546
– 1.0m	4820*	4820*	9430*	5870	6240	3790	4430	2770	3410	2170			3250	2070	6224
– 2.0m	8380*	8380*	9660*	5910	6250	3800	4430	2780					3680	2340	5709
- 3.0m	11270*	11270*	8500*	6020	6320	3860							4600	2900	4940

LIFT CAPACITIES -	LIFT CAPACITIES – DIPPER LENGTH: 2.IM, 4.7M MONOBOOM, TRACKSHOES: 600MM, NO BUCKET JZI4I HD MC														JZI4I HD MONO
Reach	2	m	3	m	4m		5	5m		m	7	m	Ca	pacity at Max Re	ach
		1				<u>1.</u>									
Load Point Ht.	kg	kg	kg	kg	kg	kg	kg	kg	kg	kg	kg	kg	kg	kg	mm
6.0m					3980*	3980*	2950*	2950*					2940*	2940*	5001
5.0m					4150*	4150*	4110*	3910					2740*	2740*	5750
4.0m	7200*	7200*	5510*	5510*	4760*	4760*	4370*	3840	4070*	2880			2660*	2660*	6251
3.0m			7450*	7450*	5660*	5240	4830*	3740	4040	2830			2660*	2460	6562
2.0m					6630*	5010	5250	3610	3970	2770			2730*	2340	6709
1.0m					7310	4820	5140	3510	3910	2710			2880*	2310	6704
0m			6380*	6380*	7190	4720	5050	3430	3860	2670			3130*	2370	6546
– 1.0m	4820*	4820*	9430*	7380	7140	4680	5010	3400	3850	2650			3530*	2530	6224
– 2.0m	8380*	8380*	9660*	7430	7150	4690	5020	3400					4150	2860	5709
- 3.0m	11270*	11270*	8500*	7540	6590*	4760							4980*	3540	4940

Lift capacity front and rear.

- Notes:
 1. For lifting capacity including bucket, subtract total weight of bucket or bucket and quickhitch from above values.
 2. Lifting capacities are based on ISO 10567, that is: 75% of minimum tipping load or 87% of hydraulic lift capacity, whichever is the less. Lifting capacities marked* are based on hydraulic capacity.
 3. Lift capacities assume that the machine is on firm, level ground.

 - 4. Lift capacities may be limited by local regulations. Please refer to your dealer.

Lift capacity full circle.

LIFT CAPACITIES -	LIFT CAPACITIES – DIPPER LENGTH: 2.5M, 4.7M MONOBOOM, TRACKSHOES: 500MM, NO BUCKET JZI41 LC														
Reach	2	m	3	m	4	4 m		m	6	m	7	m	Ca	apacity at Max Re	ach
				1	==	4	E	<u></u>		1	===				
Load Point Ht.	kg	kg	kg	kg	kg	kg	kg	kg	kg	kg	kg	kg	kg	kg	mm
6.0m					3450*	3450*	3660*	3180					2360*	2360*	5490
5.0m					3670*	3670*	3720*	3160	2970*	2320			2220*	2190	6179
4.0m			4720*	4720*	4280*	4280*	4030*	3090	3490	2300			2160*	1920	6648
3.0m			6560*	6560*	5190*	4190	4520*	2980	3430	2240			2160*	1760	6941
2.0m			8610*	6070	6210*	3950	4430	2850	3350	2170	3640	1700	2220*	1670	7080
1.0m			6750*	5710	6080	3750	4300	2730	3280	2100	2600	1670	2330*	1640	7076
0m			7090*	5550	5930	3620	4210	2650	3220	2050			2530*	1670	6926
– 1.0m	4840*	4840*	9110*	5510	5860	3560	4150	2600	3190	2020			2780	1770	6623
– 2.0m	7500*	7500*	9770	5530	5850	3550	4140	2590	3190	2030			3100	1970	6141
- 3.0m	10940*	10940*	9090*	5600	5890	3590	4180	2620					3720	2360	5435

LIFT CAPACITIES -	LIFT CAPACITIES – DIPPER LENGTH: 2.5M, 4.7M MONOBOOM, TRACKSHOES: 500MM, NO BUCKET, DOZER JZI4I LC MONO													JZI4I LC MONO	
Reach	2	lm	31	m	4m		5	m	6	im	7	m	Ca	apacity at Max Re	ach
		<u>11.</u>		<u>1.</u>		<u>1.</u> O		<u>1.</u>		<u>1.</u>		<u>1.</u>	==	<u></u>	
Load Point Ht.	kg	kg	kg	kg	kg	kg	kg	kg	kg	kg	kg	kg	kg	kg	mm
6.0m					3450*	3450*	3660*	3330					2360*	2360*	5490
5.0m					3670*	3670*	3720*	3320	2970*	2440			2220*	2220*	6179
4.0m			4720*	4720*	4280*	4280*	4030*	3250	3690	2420			2160*	2030	6648
3.0m			6560*	6560*	5190*	4400	4520*	3140	2630	2370			2160*	1860	6941
2.0m			8610*	6390	6210*	4160	4690	3010	3550	2300	2750*	1810	2220*	1770	7080
I.0m			6750*	6030	6440	3960	4560	2890	3480	2230	2770	1770	2330*	1750	7076
0m			7090*	5870	6290	3830	4460	2800	3420	2180			2530*	1780	6926
– 1.0m	4840*	4840*	9110*	5820	6210	3770	4410	2750	3390	2150			2820*	1880	6623
– 2.0m	7500*	7500*	10020*	5840	6200	3760	4400	2740	3390	2150			3290	2090	6141
– 3.0m	10940*	10940*	9090*	5920	6250	3800	4440	2780					3950	2500	5435

LIFT CAPACITIES -	DIPPER LENGTH	: 2.5M, 4.7M MON	OBOOM, TRACKSH	IOES: 600MM, NO	BUCKET										JZI4I HD MONO
Reach	2	m	3	lm	4m		5	m	6	m	7m		Capacity at Max Reach		
		<u></u>		<u> </u>		1									
Load Point Ht.	kg	kg	kg	kg	kg	kg	kg	kg	kg	kg	kg	kg	kg	kg	mm
6.0m					3450*	3450*	3660*	3660*					2360*	2360*	5490
5.0m					3670*	3670*	3720*	3720*	2970*	2930			2220*	2220*	6179
4.0m			4720*	4720*	4280*	4280*	4030*	3890	3910*	2910			2160*	2160*	6648
3.0m			6560*	6560*	5190*	5190*	4520*	3770	4070	2850			2160*	2160*	6941
2.0m			8610*	7940	6210*	5070	5090*	3640	3990	2780	2750*	2200	2220*	2160	7080
1.0m			6750*	6750*	7080*	4860	5150	3520	3910	2710	2890*	2160	2330*	2130	7076
0m			7090*	7090*	7200	4720	5050	3430	3580	2660			2530*	2170	6926
– 1.0m	4840*	4840*	9110*	7340	7120	4650	5000	3380	3820	2620			2820*	2300	6623
– 2.0m	7500*	7500*	10020*	7360	7110	4640	4980	3370	3830	2630			3320*	2560	6141
- 3.0m	10940*	10940*	9090*	7440	6990*	4690	5030	3410					4250*	3050	5435



Lift capacity front and rear.

- Notes:
 1. For lifting capacity including bucket, subtract total weight of bucket or bucket and quickhitch from above values.
 2. Lifting capacities are based on ISO 10567, that is: 75% of minimum tipping load or 87% of hydraulic lift capacity, whichever is the less. Lifting capacities marked* are based on hydraulic capacity.
 3. Lift capacities assume that the machine is on firm, level ground.
 4. Lift capacities may be limited by local regulations. Please refer to your dealer.

Lift capacity full circle.

LIFT CAPACITIES -	DIPPER LENGTH:	2.7M, 4.7M MON	OBOOM, TRACKSH	OES: 500MM, NO	BUCKET										JZI4I LC MONO		
Reach	2	m	3	m	4m		4m		5	m	6	m	7m		Ca	apacity at Max Re	ach
		4		<u></u>		4		1		<u></u>			==				
Load Point Ht.	kg	kg	kg	kg	kg	kg	kg	kg	kg	kg	kg	kg	kg	kg	mm		
6.0m					3200*	3200*	3480*	3210					2470*	2470*	5720		
5.0m					3430*	3430*	3530*	3190	3430*	2340			2340*	2080	6384		
4.0m					4030*	4030*	3840*	3110	3500	2310			2290*	1830	6839		
3.0m			6110*	6110*	4940*	4220	4350*	2990	3440	2250	2680	1740	2290*	1680	7124		
2.0m			8180*	6140	5980*	3980	4440	2860	3360	2170	2640	1700	2350*	1600	7260		
1.0m			7560*	5730	6090	3760	4310	2730	3270	2100	2600	1660	2460	1570	7255		
0m			7290*	5530	5920	3610	4200	2640	3210	2040	2570	1630	2510	1600	7110		
– 1.0m	4700*	4700*	8960*	5460	5830	3530	4130	2580	3170	2000			2650	1680	6814		
– 2.0m	7130*	7130*	9710	5470	5810	3510	4110	2560	3170	2000			2930	1860	6348		
– 3.0m	10290*	10290*	9310*	5540	5850	3550	4140	2590					3480	2200	5667		

LIFT CAPACITIES -	DIPPER LENGTH	: 2.7M, 4.7M MON	OBOOM, TRACKSH	DES: 500MM, NO	BUCKET, DOZER										JZI4I LC MONO
Reach	2	2m		m	4	m	5	m	6	m	7	m	Ca	pacity at Max Re	ach
		-		4		<u> </u>		-				-		-	
Load Point Ht.	kg	kg	kg	kg	kg	kg	kg	kg	kg	kg	kg	kg	kg	kg	mm
6.0m					3200*	3200*	3480*	3370					2470*	2470*	5720
5.0m					3430*	3430*	3530*	3350	3430*	2470			2340*	2200	6384
4.0m					4030*	4030*	3840*	3270	3700	2440			2290*	1940	6839
3.0m			6110*	6110*	4940*	4440	4350*	3150	3640	2370	2840	1840	2290*	1790	7124
2.0m			8180*	6460	5980*	4190	4700	3020	3560	2300	2810	1810	2350*	1700	7260
1.0m			7560*	6050	6450	3970	4560	2890	3480	2230	2760	1770	2470*	1670	7255
0m			7290*	5850	6280	3820	4460	2790	3410	2170	2730	1740	2660*	1700	7110
– 1.0m	4700*	4700*	8960*	5780	6190	3740	4390	2740	3370	2130			2820	1790	6814
– 2.0m	7130*	7130*	10130*	5790	6170	3720	4370	2720	3370	2120			3120	1980	6348
- 3.0m	10290*	10290*	9310*	5860	6210	3760	4400	2740					3690	2340	5667

LIFT CAPACITIES -	DIPPER LENGTH	: 2.7M, 4.7M MON	OBOOM, TRACKSH	OES: 600MM, NO	BUCKET										JZI4I HD MONO
Reach	2	m	3m		4m		5	5m		óm	7	m	Ca	pacity at Max Re	ach
		<u></u>		<u> </u>		<u></u>		1							
Load Point Ht.	kg	kg	kg	kg	kg	kg	kg	kg	kg	kg	kg	kg	kg	kg	mm
6.0m					3200*	3200*	3480*	3480*					2470*	2470*	5720
5.0m					3430*	3430*	3530*	3530*	3430*	2950			2340*	2340*	6384
4.0m					4030*	4030*	3840*	3840*	3750*	2920			2290*	2290*	6839
3.0m			6110*	6110*	4940*	4940*	4350*	3790	4020*	2860	2880*	2230	2290*	2170	7124
2.0m			8180*	8010	5980*	5090	4930*	3650	3990	2780	3150	2200	2350*	2070	7260
1.0m			7560*	7560*	6900*	4870	5160	3520	3910	2710	3100	2160	2470*	2040	7255
0m			7290*	7290*	7190	4710	5050	3420	3840	2650	3070	2130	2660*	2080	7110
– I.0m	4700*	4700*	8960*	7290	7100	4630	4980	3360	3800	2610			2970*	2200	6814
– 2.0m	7130*	7130*	10130*	7300	7070	4610	4960	3340	3800	2600			3450*	2420	6348
- 3.0m	10290*	10290*	9310*	7370	7110	4640	4990	3370					4170	2860	5667



Lift capacity front and rear.

- Notes:
 1. For lifting capacity including bucket, subtract total weight of bucket or bucket and quickhitch from above values.
 2. Lifting capacities are based on ISO 10567, that is: 75% of minimum tipping load or 87% of hydraulic lift capacity, whichever is the less. Lifting capacities marked* are based on hydraulic capacity.
 3. Lift capacities assume that the machine is on firm, level ground.
 4. Lift capacities may be limited by local regulations. Please refer to your dealer.

LIFT CAPACITIES -	DIPPER LENGTH	: 3.0M, 4.7M MON	OBOOM, TRACKSH	OES: 500MM, NO	BUCKET										JZI4I LC MONO
Reach	2	m	3	m	4	m	5	m	6	m	7m		Capacity at Max Reach		
		4		4		4	E	<u></u>		11.	==		===		
Load Point Ht.	kg	kg	kg	kg	kg	kg	kg	kg	kg	kg	kg	kg	kg	kg	mm
6.0m							3150	3150	2380*	2350			2160*	2160*	6070
5.0m							3230	3220	3360*	2370			2050*	1930	6699
4.0m					3650*	3650*	3570	3140	3520*	2330	2490*	1770	2010*	1710	7133
3.0m			5440*	5440*	4560*	4280	4090	3020	3450	2260	2690	1750	2020*	1580	7407
2.0m			7540*	6270	5630*	4020	4470	2880	3360	2180	2640	1700	2070*	1500	7538
1.0m			9270*	5800	6130	3790	4320	2740	3280	2100	2590	1660	2170*	1470	7533
0m			7810*	5540	5930	3620	4200	2630	3200	2030	2550	1620	2330*	1490	7393
– 1.0m	4620*	4620*	8850*	5440	5820	3520	4120	2560	3150	1980	2530	1600	2480	1570	7110
– 2.0m	6660*	6660*	9650	5420	5780	3480	4080	2530	3140	1970			2710	1710	6664
– 3.0m	9310*	9310*	9610*	5470	5800	3500	4100	2540	3170	2000			3160	1990	6020

LIFT CAPACITIES -	DIPPER LENGTH	: 3.0M, 4.7M MON	OBOOM, TRACKSH	OES: 500MM, NO	BUCKET, DOZER										JZI4I LC MONO
Reach	2m		31	3m		m	5	m	6	m	7	m	Ca	apacity at Max Re	ach
		<u>11.</u>		<u>11.</u>		<u>11.</u>		<u>1.</u>		<u>1.</u>		<u></u>		<u></u>	
Load Point Ht.	kg	kg	kg	kg	kg	kg	kg	kg	kg	kg	kg	kg	kg	kg	mm
6.0m							3150*	3150*	2380*	2380*			2160*	2160*	6070
5.0m							3230*	3230*	3360*	2490			2050*	2040	6699
4.0m					3650*	3650*	3570*	3300	3520*	2450	2490*	1880	2010*	1810	7133
3.0m			5440*	5440*	4560*	4490	4090*	3180	3650	2390	2850	1850	2020*	1670	7407
2.0m			7540*	6590	5630*	4230	4700*	3040	3570	2310	2810	1810	2070*	1600	7538
I.0m			9270*	6120	6490	4000	4580	2900	3480	2220	2760	1760	2170*	1570	7533
0m			7810*	5860	6290	3830	4460	2790	3400	2160	2720	1720	2330*	1590	7393
– 1.0m	4620*	4620*	8850*	5760	6180	3730	4380	2720	3350	2110	2700	1700	2570*	1670	7110
– 2.0m	6660*	6660*	10240	5740	6140	3690	4340	2690	3340	2090			2890	1820	6664
– 3.0m	9310*	9310*	9610*	5790	6160	3710	4360	2700	3370	2130			3360	2120	6020

LIFT CAPACITIES -	DIPPER LENGTH	: 3.0M, 4.7M MON	OBOOM, TRACKSH	OES: 600MM, NO	BUCKET										JZI4I HD MONO
Reach	2m		2m 3m		4m		5m		6	m	7	'm	Ca	apacity at Max Re	ach
			==	4		4									
Load Point Ht.	kg	kg	kg	kg	kg	kg	kg	kg	kg	kg	kg	kg	kg	kg	mm
6.0m							3150*	3150*	2380*	2380*			2160*	2160*	6070
5.0m							3230*	3230*	3360*	2980			2050*	2050*	6699
4.0m					3650*	3650*	3570*	3570*	3520*	2940	2490*	2270	2010*	2010*	7133
3.0m			5440*	5440*	4560*	4560*	4090*	3820	3810*	2870	3200	2240	2020*	2020*	7407
2.0m			7540*	7540*	5630*	5140	4700*	3670	4000	2790	3150*	2200	2070*	1950	7538
1.0m			9270*	7660	6610*	4900	5170	3530	3910	2710	3100*	2150	2170*	1920	7533
0m			7810*	7380	7200	4720	5050	3420	3840	2640	3060	2110	2330*	1950	7393
– 1.0m	4620*	4620*	8850*	7270	7080	4620	4960	3340	3790	2590	3040	2090	2570*	2050	7110
– 2.0m	6660*	6660*	10270*	7250	7040	4580	4930	3310	3770	2570			2970*	2240	6664
- 3.0m	9310*	9310*	9610*	7300	7060	4600	4940	3330	3800	2610			3650*	2590	6020



Lift capacity front and rear.

- Notes:
 1. For lifting capacity including bucket, subtract total weight of bucket or bucket and quickhitch from above values.
 2. Lifting capacities are based on ISO 10567, that is: 75% of minimum tipping load or 87% of hydraulic lift capacity, whichever is the less. Lifting capacities marked* are based on hydraulic capacity.
 3. Lift capacities assume that the machine is on firm, level ground.
 4. Lift capacities may be limited by local regulations. Please refer to your dealer.

Lift capacity full circle.





ONE COMPANY, OVER 300 MACHINES.

Your nearest JCB dealer

Tracked Excavator JZ141 LC/HD

Gross engine power: 55kW (74hp)

Bucket capacity: 0.35 – 0.89m³ Operating weight: 15105 – 17959kg

JCB Sales Limited, Rocester, Staffordshire, United Kingdom STI4 5JP.
Tel: +44 (0)1889 590312 Email: salesinfo@jcb.com
Download the very latest information on this product range at: www.jcb.com

©2015 JCB Sales. All rights reserved. No part of this publication may be reproduced, stored in a retrieval system, or transmitted in any form or by any other means, electronic, mechanical, photocopying or otherwise, without prior permission from JCB Sales. All references in this publication to operating weights, sizes, capacities and other performance measurements are provided for guidance only and may vary dependant upon the exact specification of machine. They should not therefore be relied upon in relation to suitability for a particular application. Guidance and advice should always be sought from your JCB Dealer. JCB reserves the right to change specifications without notice. Illustrations and specifications shown may include optional equipment and accessories. All images are correct at time of print. The JCB logo is a registered trademark of J. C Bamford Excavators Ltd.







9999/6014 en-GB 05/17 Issue I (T4F)